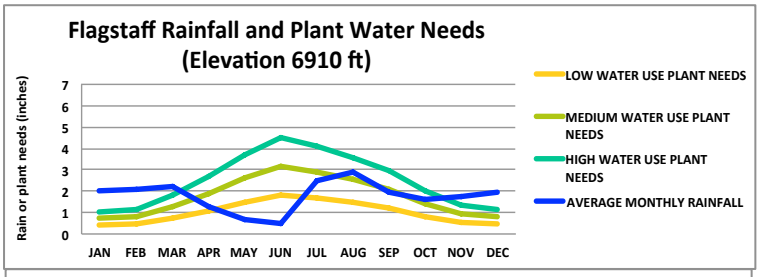
Flagstaff Rainfall and Plant Water Needs
(Elevation 6910 ft)
Rain or plant needs (inches)
0
1
2
3
4
5
6
7
JAN FEB MAR APR MAY JUN JUL AUG SEP OCT NOV DEC
LOW WATER USE PLANT NEEDS
MEDIUM WATER USE PLANT NEEDS
HIGH WATER USE PLANT NEEDS
AVERAGE MONTHLY RAINFALL

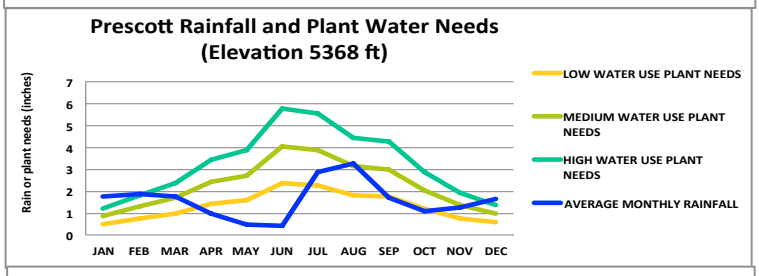
Prescott Rainfall and Plant Water Needs
(Elevation 5368 ft)
Rain or plant needs (inches)
0
1
2
3
4
5
6
7
JAN FEB MAR APR MAY JUN JUL AUG SEP OCT NOV DEC
LOW WATER USE PLANT NEEDS
MEDIUM WATER USE PLANT NEEDS
HIGH WATER USE PLANT NEEDS
AVERAGE MONTHLY RAINFALL

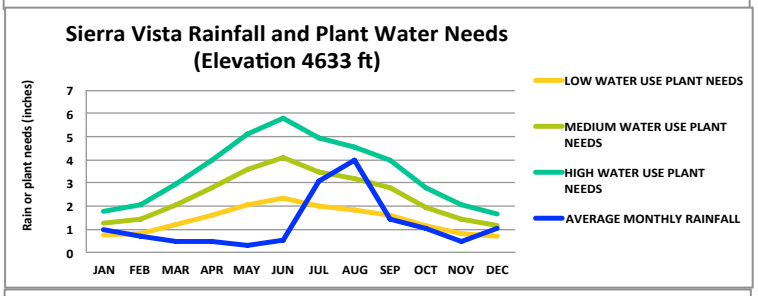
Sierra Vista Rainfall and Plant Water Needs
(Elevation 4633 ft)
Rain or plant needs (inches)
0
1
2
3
4
5
6
7
JAN FEB MAR APR MAY JUN JUL AUG SEP OCT NOV DEC
LOW WATER USE PLANT NEEDS
MEDIUM WATER USE PLANT NEEDS
HIGH WATER USE PLANT NEEDS
AVERAGE MONTHLY RAINFALL

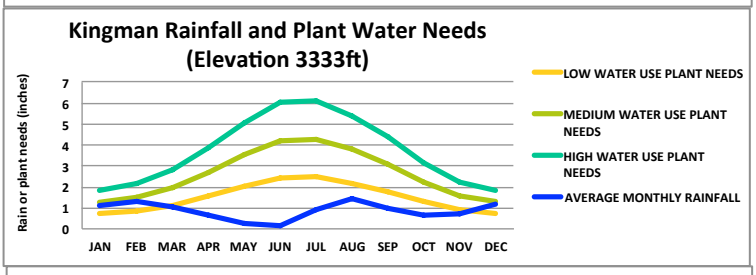
Kingman Rainfall and Plant Water Needs
(Elevation 3333ft)
Rain or plant needs (inches)
0
1
2
3
4
5
6
7
JAN FEB MAR APR MAY JUN JUL AUG SEP OCT NOV DEC
LOW WATER USE PLANT NEEDS
MEDIUM WATER USE PLANT NEEDS
HIGH WATER USE PLANT NEEDS
AVERAGE MONTHLY RAINFALL

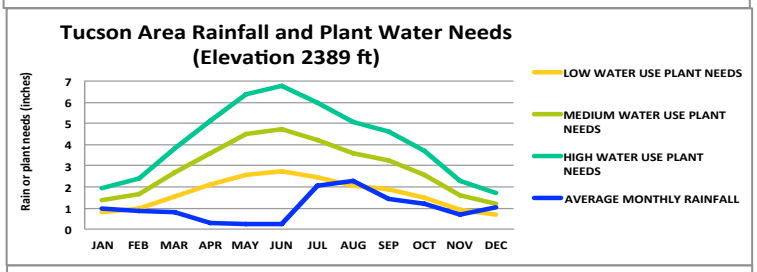
Tucson Area Rainfall and Plant Water Needs
(Elevation 2389 ft)
Rain or plant needs (inches)
0
1
2
3
4
5
6
7
JAN FEB MAR APR MAY JUN JUL AUG SEP OCT NOV DEC
LOW WATER USE PLANT NEEDS
MEDIUM WATER USE PLANT NEEDS
HIGH WATER USE PLANT NEEDS
AVERAGE MONTHLY RAINFALL

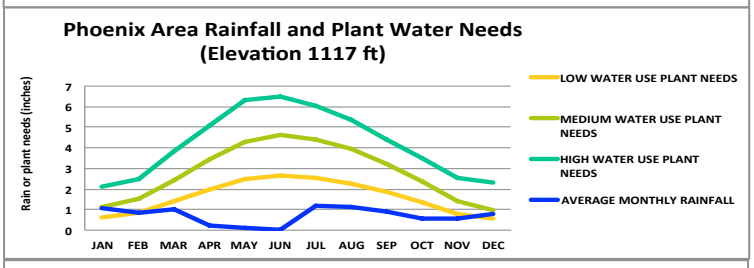
Phoenix Area Rainfall and Plant Water Needs
(Elevation 1117 ft)
Rain or plant needs (inches)
0
1
2
3
4
5
6
7
JAN FEB MAR APR MAY JUN JUL AUG SEP OCT NOV DEC
LOW WATER USE PLANT NEEDS
MEDIUM WATER USE PLANT NEEDS
HIGH WATER USE PLANT NEEDS
AVERAGE MONTHLY RAINFALL

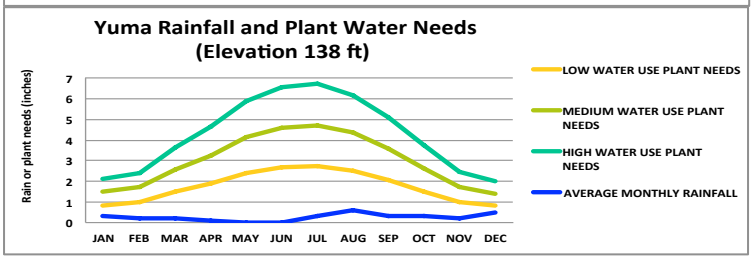
Yuma Rainfall and Plant Water Needs
(Elevation 138 ft)
Rain or plant needs (inches)
0
1
2
3
4
5
6
7
JAN FEB MAR APR MAY JUN JUL AUG SEP OCT NOV DEC
LOW WATER USE PLANT NEEDS
MEDIUM WATER USE PLANT NEEDS
HIGH WATER USE PLANT NEEDS
AVERAGE MONTHLY RAINFALL